



XP

Economy Passthrough Dishwasher - 500mm Rack

W 705mm x D 765mm x H 1520mm

A full size machine with huge 430mm door clearance, for washing very large plates, serving dishes and bowls in 500mm dishracks.

Standard Features

- 2.6 litres per cycle hot water consumption
- · Up to 1000 plates per hour
- 1, 2 and 3 minute wash cycles
- · Classic electromechanical controls
- · Double filtration system
- · Dual chemical injectors
- Upper and lower wash & rinse arms with precision moulded jets
- · Recirculates wash water at nominal 350 litres per minute
- · 2.5kW wash and 2.5/5 kW rinse heating
- · 430mm high wash chamber clearance
- Suits 500mm international standard racks
- · Autostart on hood closure
- · Anti-drip door edge channels water away from operator
- · Stainless steel construction
- Easy clean L-shaped tank with curved corners
- QuikConnect
 - Water supply hose
 - Dual chemical injector lines
 - 15 amp plugset
- · Corner or in-line installation
- · No commissioning required
- · Optional on site 3 phase or 25A single upgrade

Includes:

- 1x 600 70028 500mm dish rack
- 1x60070029 500mm cup rack
- 1x C660503 cutlery container













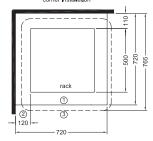


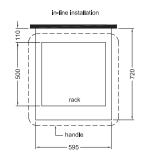


XP

Economy Passthrough Dishwasher - 500mm Rack

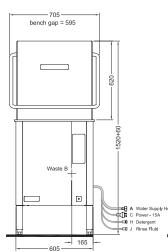
benchwork minimum dimensions corner installation

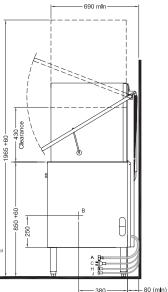




Corner Installation

1) machine must face left 2 splashback return no higher than 150mm (3) allow 300 clearance beneath bench to front for service access





A Hot Water

temperature 65°C connection 20mm male; hose supplied 200-350kPa pressure 20 litres per min quality potable & soft backflow prevention atmospheric vacuum breaker

B Waste

connection 3/4" male; hose supplied for 38mm open standpipe 750 high or connection to

sink trap 2" BSP

line C Electrical

single phase 230V 50Hz or single phase 230V 50Hz or 3 phase 400V 50Hz

15 amp plugset supplied 25 amp

15 amp per phase

Dimensions

705mm Width 765mm Depth 1520mm Height 94kg Weight

Packed Dimensions

Width 760mm 830mm Depth 1450mm Height. 125kg Weight 0.91m Cubicmetres

Refer operator manual for complete installation

instructions

Designed and manufactured by WASHTECH

ISO9001

All Starline products are designed and manufactured by Washtech using the internationally recognised ISO9001 quality management system, covering design, manufacture and final inspection, ensuring consistent high quality at all times.

In line with policy to continually develop and improve its products, Washtech reserves the right to change specifications and design without notice.

WASHTECH LTD

PO Box 90-548 Auckland 1142

414 Rosebank Road Avondale Auckland 1026 New Zealand

Phone 09 829 0930 info@washtech.co.nz www.starline.co.nz



On call service where you are.

Washtech provides full service backup, 24 hours a day, 7 days a week with factory based technicians and a comprehensive nationwide network of independent service providers. STARLINE SERVICE 09 829 0923





